

The best start.

Fees & funding for first year undergraduates

#BUOpenDay #BelongAtBU

**Please note:** The figures shown are for 2024 entry.



### What we'll talk about

#### Fees & financial support

- Tuition Fee Loan
- Maintenance Loan
- NHS Learning Support Fund



# BU support: scholarships & bursaries

- BU Maintenance bursary up to £2,400 (up to £3,200 if studying Foundation Year)
- BU Care Leavers bursary up to £9,000 (up to £12,000 if studying Foundation Year)
- Sports Scholarship up to £5,000
- Music Scholarship worth up to £600





### Where to start



#### www.gov.uk/student-finance

- Student finance calculator
- Information & guidance
- Student finance application

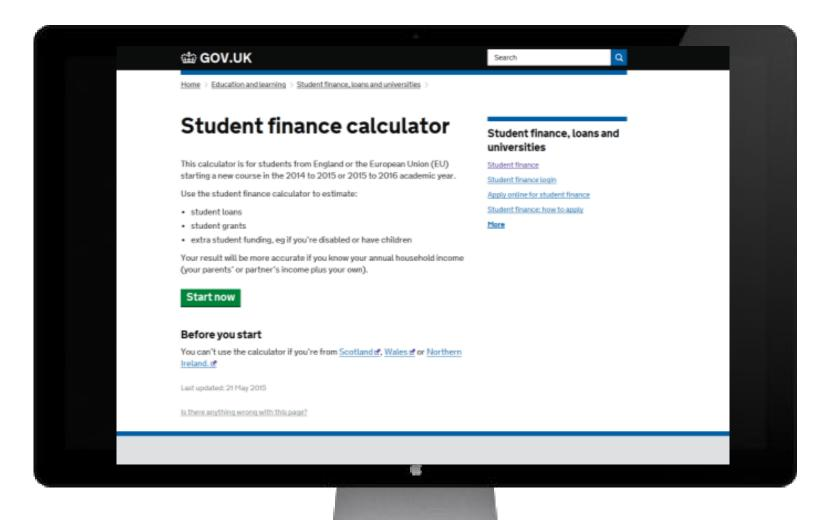
#### What you'll need:

- ✓ Details of household income
- ✓ UK passport number (enter online) or other identity documents (may need to be sent)



student finance wales cyllid myfyrwyr cymru







# The cost of study

£9,250 per year, Honours degree courses

- Tuition Fee Loan to cover <u>full</u> amount
- Students do not start repayment until income is over £25,000\* a year, £2,083 a month, £480 a week
- Fees will not change for duration of course
- You can pay the university directly in a single lump sum or two instalments

Student family discount for each year of study If an immediate family member studies at BU or is a graduate of BU.

\*Latest figure from Student Finance England.



# The cost of living: Maintenance Loan 46-week courses

Up to £12,647
living away from home

- Maintenance Loans are for day-today costs – typically accommodation, travel, domestic bills etc
- Paid in three instalments (one each term).

√ 45%

Non-income assessed

Up to £10,216 living at home

+ Up to 55% Income assessed

This information is provided in good faith using the latest information available from Student Loans Company. The Maintenance Loan amounts shown are for 2024/25 entry. For the latest information, visit www.gov.uk/student-finance



# The cost of living: Maintenance Loan

Up to £10,227 living away from home

 Maintenance Loans are for day-today costs – typically accommodation, travel, domestic bills etc. They are paid in three instalments (one each term).

45%
Non-income assessed

+ Up to 55% Income assessed

Up to £8,610 living at home

This information is provided in good faith using the latest information available from Student Loans Company. The Maintenance Loan amounts shown are for 2024/25 entry and based on a 30-week course. A Long Courses Loan is available if your course is more than 30 weeks and 3 days. For the latest information, visit www.gov.uk/student-finance



The cost – if you take a placement year

Placement year tuition fee (2024 entry)
£1,850

Maintenance Loans are available whilst you are on a paid or unpaid placement and are non-means tested.

£2,324
Living at home

£3,098

Placement elsewhere in UK or abroad £4,350

Placement in London

For the latest information, visit www.gov.uk/student-finance



# Paying it back

- You will start repaying your combined loan amount automatically (by HMRC) in the April following graduation or leaving the course, only when you earn over the threshold.
- If any amount remains after 40 years, it is written off.

Interest accrues on the loan from the moment you take it out.

Likely to be

RPI

9%
Of your income above £25,000 (before tax)
for 40 years (max.)

Yearly income before tax	Income from which 9% will be deducted	Approximate monthly repayment
£25,000	£0	£0
£28,000	£3,000	£22
£29,500	£4,500	£33
£31,000	£6,000	£45
£33,000	£8,000	£60

Amounts shown are correct at time of delivery.



### Additional support from the Government

Non-repayable additional support

### Childcare grant:

- Children under the age of 15, or under 17 if they have special educational needs
- Up to £1193.62 a week for 1 child, up to £331.95 a week for 2 children or more
- 85% of your childcare costs, or a fixed amount (whichever is less)

### Parents' Learning Allowance:

- Up to £1,963 a year to support learning costs (doesn't affect benefits or tax credits)
- Paid in three instalments, one at the start of each term

Apply as part of your student finance application



## Additional support from the Government

Non-repayable additional support

### Adult Dependants' Grant:

- If you have an adult who depends on your financially you could be eligible for up to £3,438 a year
- This grant will affect any income-related benefits and tax credits you might get
- Paid in three instalments, one at the start of each term

#### Disabled Students' Allowance:

- Up to £26,948 a year based on your individual needs, not household income
- Needs assessment will determine what you are eligible for and how this will be paid

Apply as part of your student finance application



## Additional support from the Government

Non-repayable additional support

#### Universal credit:

- Studying full-time
- You do not have parental support and are **not** under local authority care
- Have limited capability for work and are you're entitled to Personal independence Payment (PIP) or Disability Allowance (DLA)
- You're responsible for a child
- You're in a couple with responsibility for a child and your partner is eligible for Universal Credit
- Paid monthly





# **NHS Learning Support Fund**

£8,000 per annum

**√** £5,000

All students studying on eligible courses

**£1,000**Specialist disciplines

£2,000
Additional childcare allowance

#### **Eligible courses:**

Midwifery, Nursing, Occupational Therapy, Operating Department Practice, Paramedic Science and Physiotherapy

- This funding does not need to be repaid
- Register for an online account via the NHS
   Learning Support Fund application system
   found on the NHS website
- You must apply within six-months of starting study
- Paid in three instalments intermittent with termly student loan payments
- You will need to reapply each year



# NHS Funding: Travel and Dual Accommodation Expenses

- You can claim via your NHS Learning Support Fund account
- Claims must be made within six months of the cost being incurred
- Payment usually arranged within 20 working days of receiving the form

### **Travel**

If it costs you more to travel from your term time address to your practice placement site than it does from your term time address to university/normal place of study, you can claim the difference per day

### **Placement accommodation**

You may be able to claim for the cost of temporary (secondary) accommodation for the purposes of attending a compulsory practice placement. Commercial up to £82.50 per night, non-commercial up to £37.50 per night (latest figures)



# NHS Funding: Exceptional Support Fund (ESF)

- This is a means tested grant for students who experience unforeseen financial hardship
- Apply using the ESF claim form via your NHS Learning Support Fund account

Exceptional support fund
Up to £3,000 per year

- You can apply multiple times in one year (if you haven't already received the maximum amount)
- You can apply in any year of your studies, even if you have received funding previously
- If your application is successful, payments are usually made in a lump sum within 15 days



# NHS Funding: BA (Hons) Social work

Up to **£5,724** per annum

- £4,862
  Social work bursary
- **£862**Placement Travel Allowance

- This funding does not need to be repaid
- Students in their second and third year of study are eligible
- The number of bursaries are capped, so there is no guarantee
- You will need to apply via the MyFunding system at www.nhsbsa.nhs.uk
- If you're not eligible for the full bursary, you may still be awarded the placement travel allowance
- Paid in three instalments one each term
- You will need to reapply each year





BU Maintenance
Bursary
Up to
£2,400\*

Over 3 years of study
For 'Home' fee status
applicants living in England with
a household income up to
£16,000

BU Care Leavers
Bursary
Up to

£9,000\*

Over 3 years of study (£3,000 each year)

For 'Home' fee status applicants living in England who have been in care of the Local Authority for a period of 3 months or more, with a household income up to £16,000

\*Up to £3,200 for those studying a Foundation Year \*\*Up to £12,000 for those studying a Foundation Year

Terms, conditions & exclusions apply. See www.bournemouth.ac.uk/bursaries





# Your home from home.

**Accommodation for first year undergraduate students** 

#BUOpenDay #BelongAtBU



### Your home from home

 You may choose to live in hospital accommodation at your placement location, as you will experience the full 24-hour shift pattern, including weekend and night shifts.

• If you are studying some of our Healthcare courses, you will require accommodation with a 50-week tenancy. We have specific options available, although shorter (40-42 weeks options) could be selected and you opt for an additional Summer let.

#### You have three main options

- Hospital accommodation (arranged direct)
- Halls of Residence (booked through BU)
- Shared houses (booked through BU/LettingsBU)
- You may not be informed of your placement location until Summer, but Hospital accommodation can be simple & easy to arrang





# Hospital accommodation

Hospital accommodation and contact details are on our website:

www.bournemouth.ac.uk/accommodation-hss

Hospital accommodation can be for all three years of study



#### **Dorset County Hospital NHS** Foundation Trust (Albany Court)

Find out about the accommodation available if your placement location is the Dorset County Hospital NHS Foundation Trust.

#### Musgrove Park Hospital

Read about the accommodation available at Musgrove Park Hospital and find out how to apply for a room if this Hospital NHS Foundation Trust for your placements. is your placement location.

#### Royal Hampshire County Hospital

Find out about the accommodation available if you will be completing your placements at Royal Hampshire County Hospital.

#### St Mary's Hospital Newport

Read about the accommodation available if you are completing your placements at St Mary's Hospital Newport.

#### **Hampshire Hospitals NHS Foundation** Trust

Read about the hospital accommodation available if you are on placement with the Hampshire Hospitals NHS Foundation Trust.

#### **Poole Hospital NHS Foundation Trust**

Discover where you could live if you are based at Poole

#### Salisbury Hospital NHS Foundation Trust

Learn about the available accommodation if you are completing your placements at Salisbury Hospital NHS Foundation Trust.

#### Yeovil District Hospital

Learn about the available accommodation if you are going to be completing your placements at Yeovil District Hospital.



# Options for healthcare students



https://www.youtube.com/watch?v=nXxMBSSIrCY



# It's going to be great...

Guaranteed Accommodation for 2024 entry\*

See Website for all the details.

- A wide variety of accommodation options, both on and off-campus and in halls of residence or BU managed housing
- Good transport links to the university campuses from all sites
- Cycle storage
- Internet connection
- Laundry facilities



### **Bournemouth & Poole**





# Bournemouth and the surrounding area





# Lansdowne Campus





### Bailey Point - Guarantor required £250 deposit

£192.66 pw - 42 weeks (standard flat)

£225.08 pw - 50 weeks (standard studio)

£236.64 pw - 50 weeks (prem. studio)

**550** students at this accommodation

5-8 bed flats


**En-suite** in all rooms

Small double bed

Common room

Gym

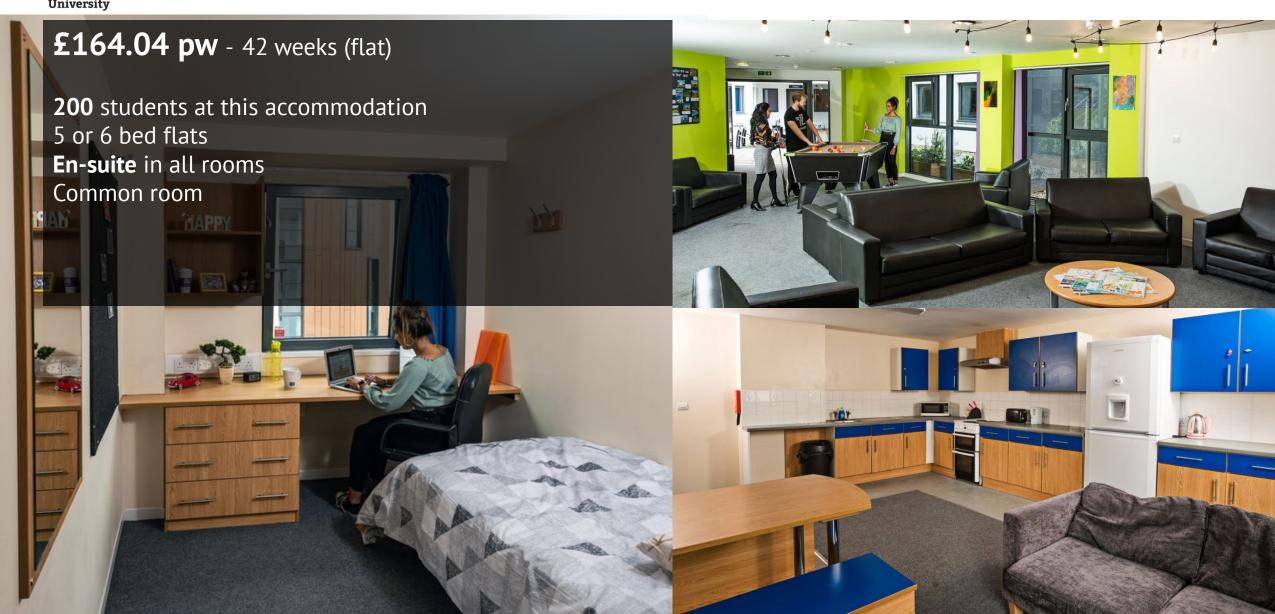






# Chesil House - Guarantor required

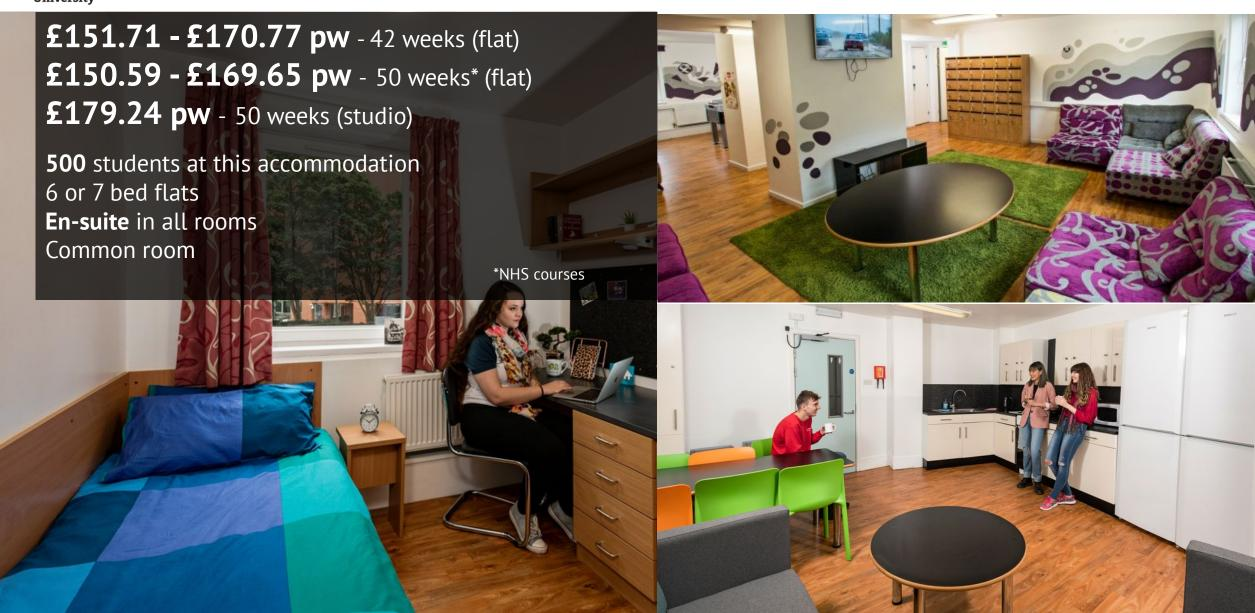
£250 deposit & two weeks' rent in advance against the third rental instalment





# Cranborne House - Guarantor required

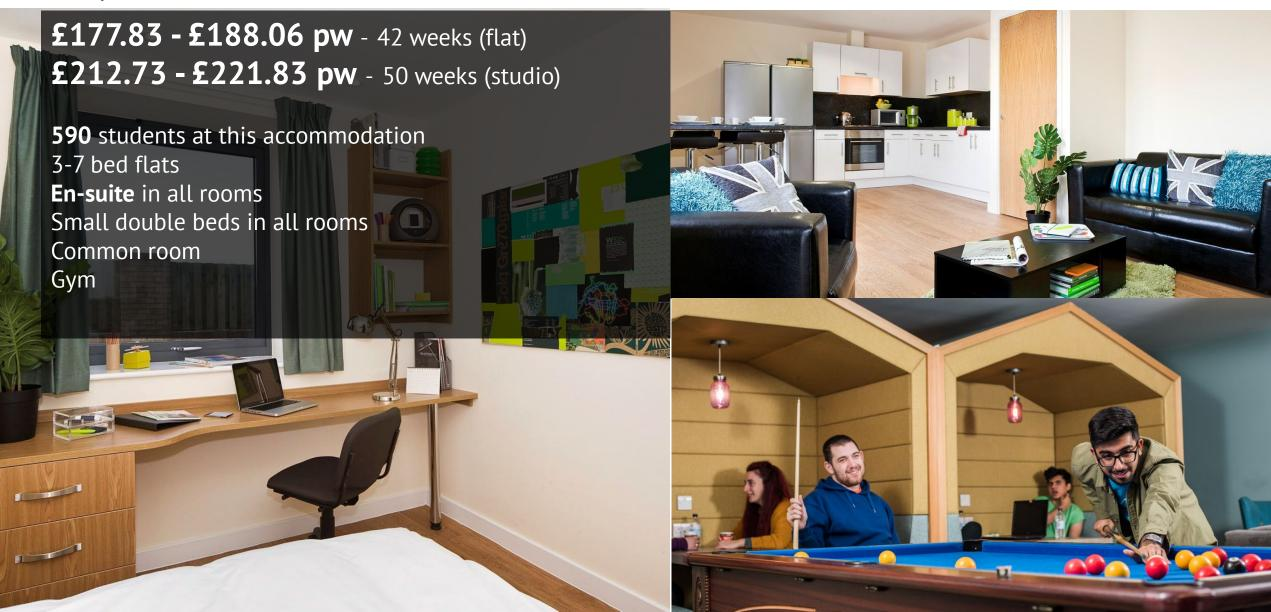
£250 deposit & two weeks' rent in advance against the third rental instalment





### **Dorchester House**

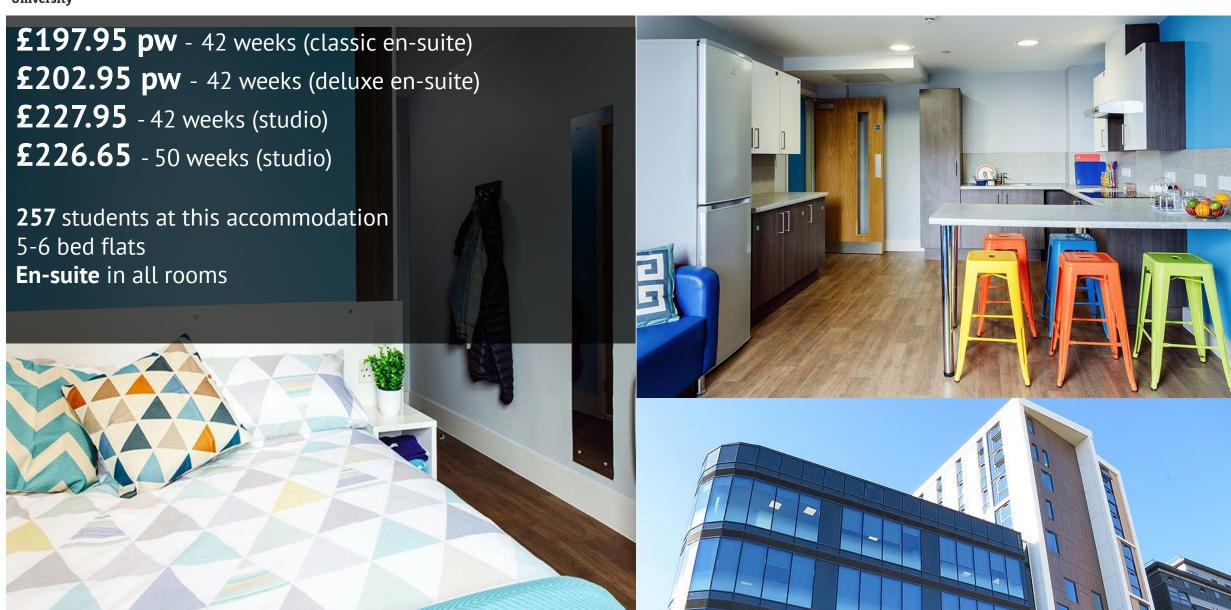
£250 rent instalment 1





### **Lansdowne Point**

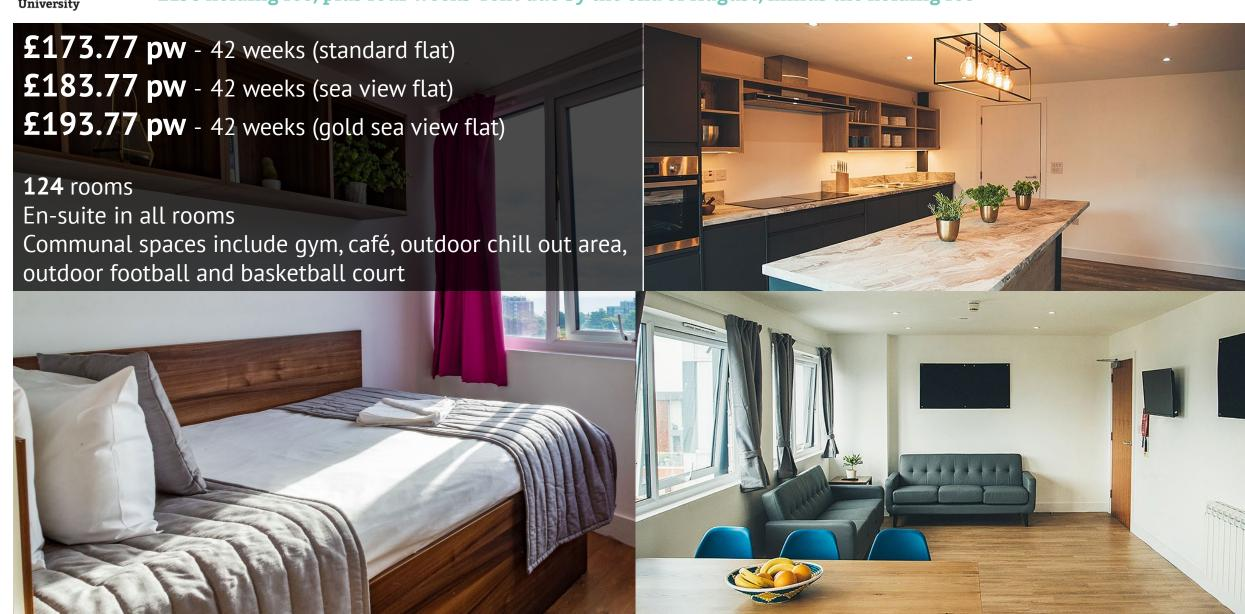
£250 rent in advance





# Lulworth House - Guarantor required

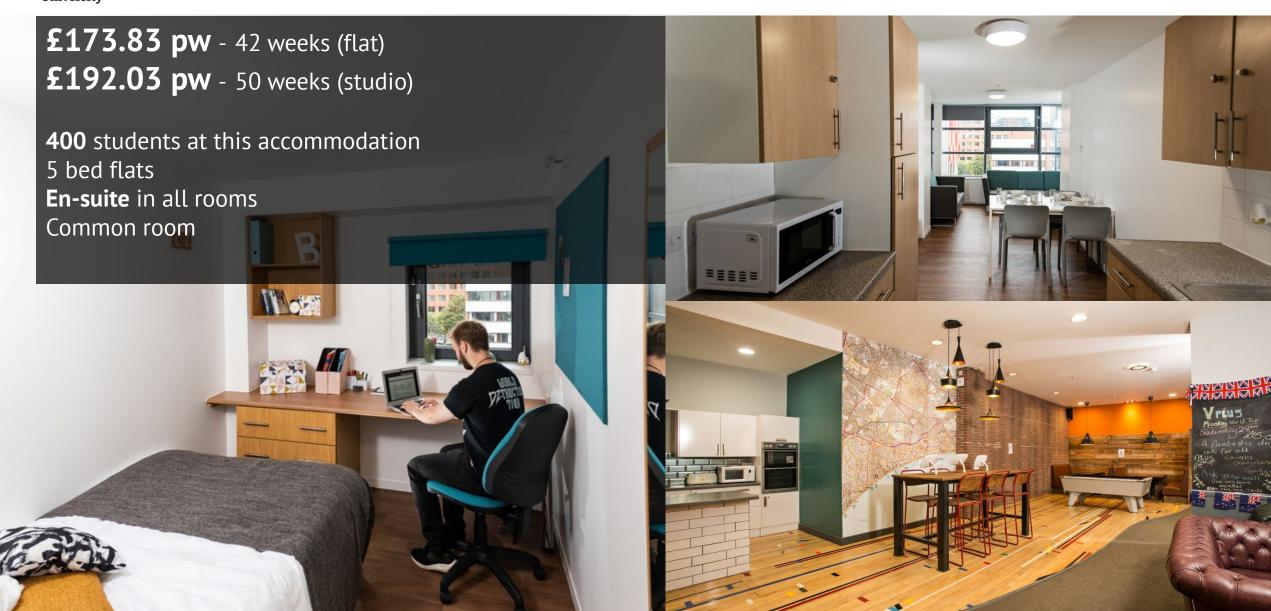
£150 holding fee, plus four weeks' rent due by the end of August, minus the holding fee





# Lyme Regis House - Guarantor required

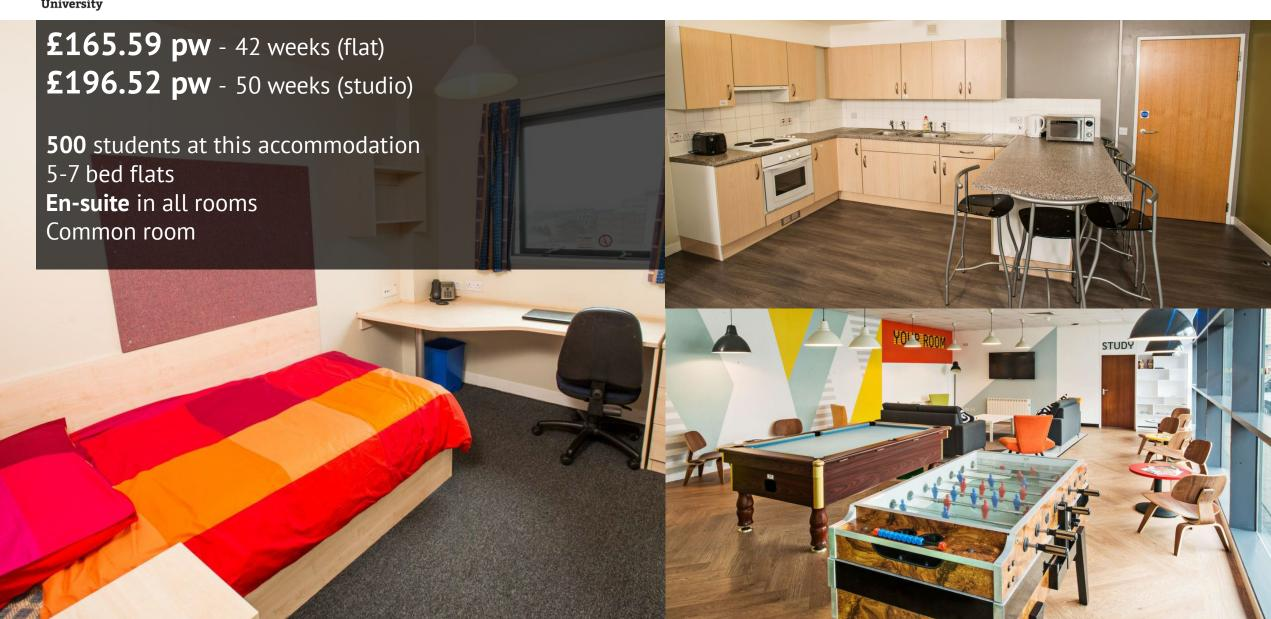
£250 deposit & two weeks' rent in advance against the third rental instalment





# Purbeck House - Guarantor required

£250 deposit, plus two weeks' rent in advance against the third instalment payment





## **Poole**





# Corfe House - Guarantor required

£250 deposit plus 5% annual rent due by 1 August





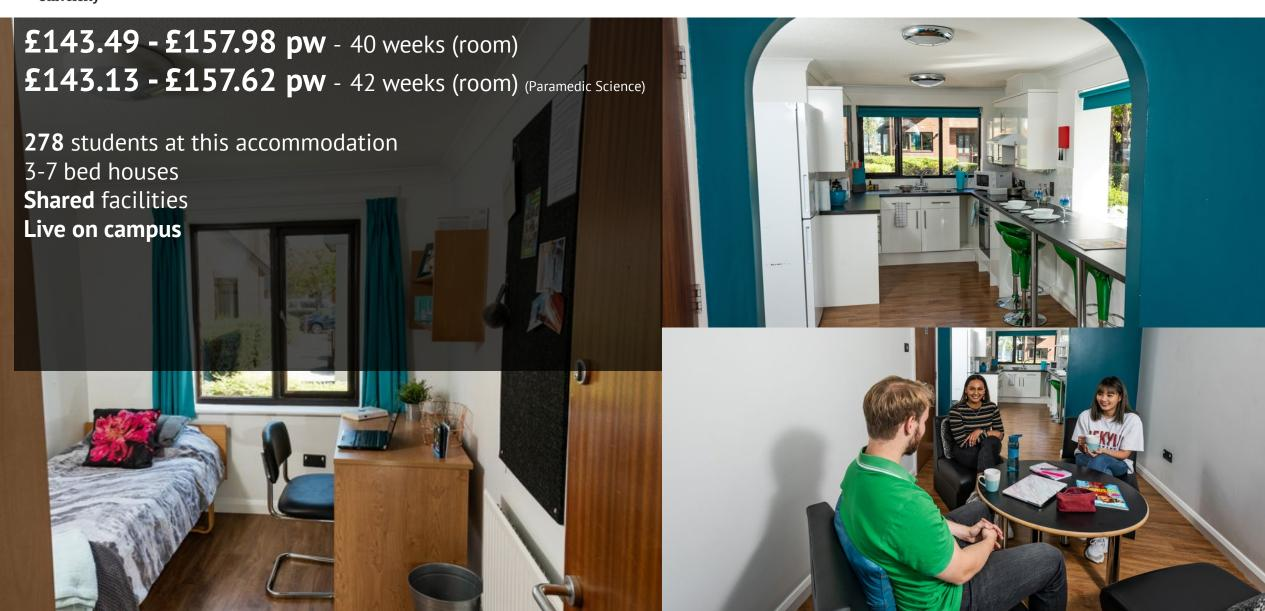
# **Talbot Campus**





# **Student Village**

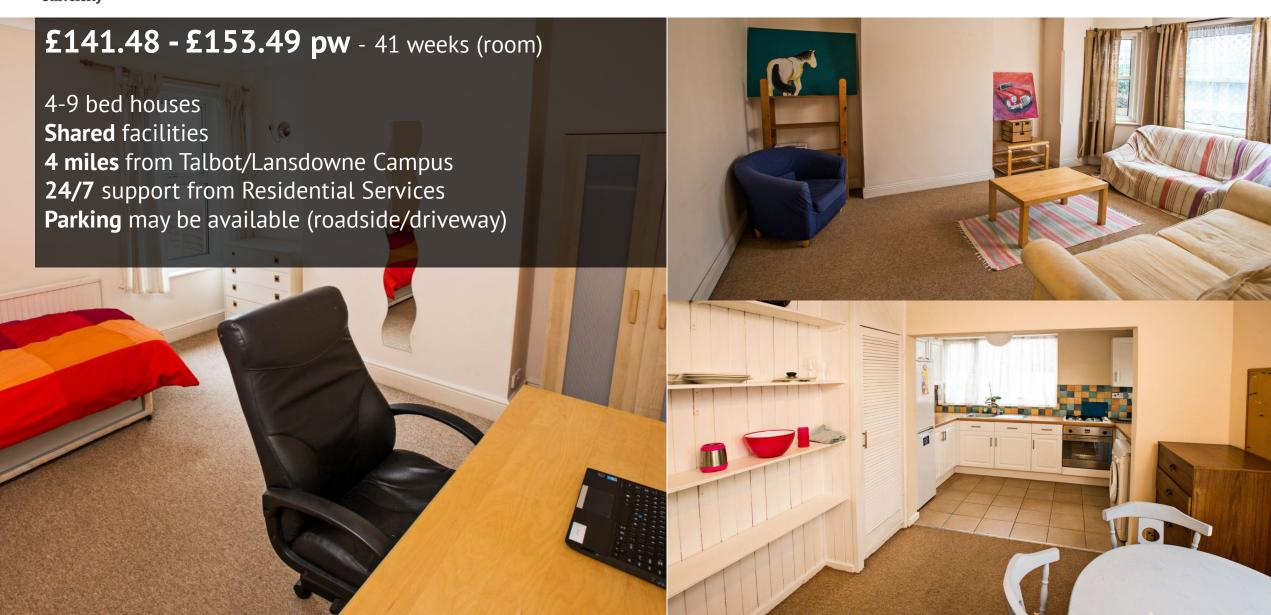
£250 rent instalment 1





### **Unilet shared houses**

£250 rent instalment 1





## **ResLifeBU**







# **Booking** accommodation

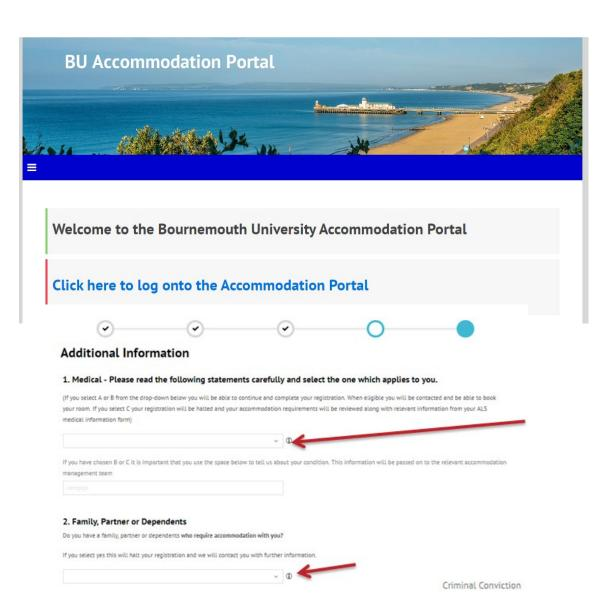
- Book accommodation through the BU Accommodation Portal
- Go to the BU website for more details:
   www.bournemouth.ac.uk/accommodation
- Accommodation guarantee\*





# **Stage 1 - Registering your interest** in Accommodation

Once you have made BU your Firm choice, we will email you information about Stage 1 (Registering your interest in accommodation)



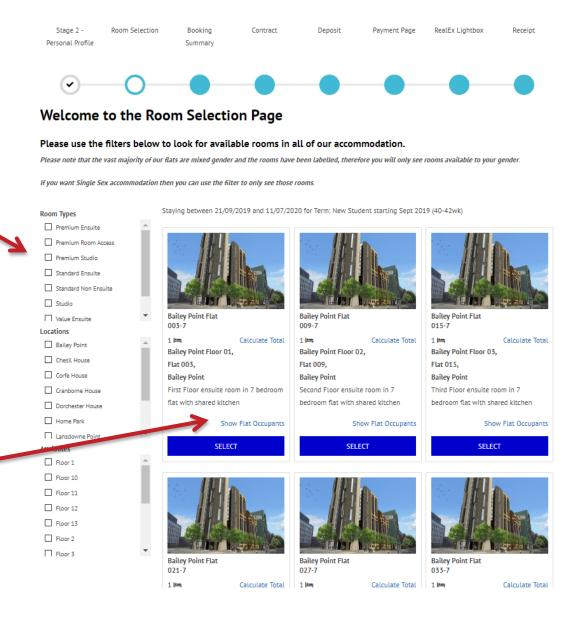


# Stage 2 - Booking your accommodation

 Use these filters to narrow searches, you will only see rooms available

If you want Single Sex it is in the Attributes filter

Click to see others who have already booked





# Getting moved in

**Stage 1 –** when BU is your **firm choice** 

Register your interest in accommodation

# Stage 2 – Reserve your room

UF – pay and sign to secure your room CF – wait for results before securing your room We've got this covered. Your rent includes...

- ✓ 12-month unlimited BU bus pass\*
  - ✓ Covers all university travel
  - ✓ Includes some local buses too
- ✓ Internet usage\*\*
- ✓ Bills (gas, electric, water, sewerage)

\*Providing unlimited travel on selected services. You can opt-out of this feature, reducing rental payment by £295 (2024 entry figure).

\*\*Additional services/premium packages are available in some halls.





# Getting moved in

So, you're moving away from home

- maybe for the first time?
- ✓ Prepare
- ✓ Get things covered
- ✓ Space saver

Learn more on our website

www.bournemouth.ac.uk/accommodation





### Things to remember

#### **2024 entry**

- Check out your accommodation options
- Apply for student funding and explore Scholarships and Bursaries

#### September

Get ready to start uni!

#### **2025 entry**

#### From March

Apply for your accommodation when your place is Unconditional Firm

#### May

- Student funding applications must be submitted by end of May and explore Scholarships & Bursaries
- Make your university choice

#### September

Get ready to start uni!

### **Contact**

BU: 01202 961916

futurestudents@bournemouth.ac.uk

Student Finance England: 0300 100 0607

The university has consulted the latest available information in the production of this presentation for delivery in **June 2024** but cannot be held liable for its accuracy. You should take advice based on your personal circumstances before entering into any financial commitment. If you are joining us from Wales, Scotland or Northern Ireland, please see the relevant funding bodies for details of Maintenance support.

The latest information can be found at:

www.gov.uk/studentfinance www.bournemouth.ac.uk/ug-funding